

HSBC ETFs PLC

HSBC DEVELOPED WORLD SCREENED EQUITY UCITS ETF

Marketing communication | Monthly report 31 July 2025 | HSWD LN | USD

This product is based overseas and is not subject to UK sustainable investment labelling and disclosure requirements.



Investment objective

The Fund aims to track as closely as possible the returns of the FTSE Developed ESG Low Carbon Select Index (the Index). The Fund will invest in or gain exposure to shares of companies which make up the Index. The Fund qualifies under Article 8 of SFDR.



Investment strategy

The Index is a subset of the FTSE Developed Index (the Parent Index) and made up of companies in developed countries, as defined by the Index Provider.

The Index seeks to achieve a reduction in carbon emissions and fossil fuel reserves exposure; and an improvement of the FTSE Russell ESG rating against that of the Parent Index. It excludes shares of companies with exposure to: tobacco, thermal coal extraction, electricity generation, gambling, adult entertainment and controversial weapons. The Index also applies, among others, the United Nations Global Compact exclusionary criteria.

The Fund will be passively managed and will aim to invest in the shares of the companies in generally the same proportion as in the Index.

The Fund may invest up to 35% in securities from a single issuer during exceptional market conditions.

The Fund may invest up to 10% in funds and up to 10% in total return swaps and contracts for difference. However, this is not expected to exceed 5%.

See the Prospectus for a full description of the investment objectives and derivative usage.



Main risks

- The value of investments and any income from them can go down as well as up and investors may not get back the amount originally invested
- Where overseas investments are held the rate of currency exchange may cause the value of such investments to go down as well as up.
- The value of investible securities can change over time due to a wide variety of factors, including but not limited to: political and economic news, government policy, changes in demographics, cultures and populations, natural or human-caused disasters etc.

Fund facts

Fund manager	HSBC Global Asset Management (UK) Limited
Custodian	HSBC Continental Europe
Fund administrator	HSBC Securities Services (Ireland) DAC

Share class details

Key metrics	
NAV per share	USD 26.95
Performance 1 n	nonth 1.17 %
Tracking error 3	years 0.14%
Fund facts	
UCITS V complia	ant Yes
UK reporting fur (UKRS)	nd status Yes
ISA eligible	Yes
Dividend treatme	ent Accumulating
Dividend current	cy USD
Fund base curre	ncy USD
Currency Hedge	d Not Hedged
Share class base	e currency USD
Domicile	Ireland
Inception date	9 July 2020
Shares outstand	ing 9,334,418
Fund size	USD 303,663,418
Reference benchmark	100% FTSE Developed ESG Low Carbon Select Index
Replication meth	nod Physical- Full
SIPP eligible	Yes
Issuer	HSBC ETFs PLC
Fiscal year end	Dec
Fees and exper	ises
Ongoing charge	figure ¹ 0.180%
Codes	
ISIN	IE00BKY59K37
SEDOL	BL6XHR5
'Ongoing Charge	es Figure is based on expenses

¹Ongoing Charges Figure is based on expenses over a year. The figure includes annual management charge but not the transaction costs. Such figures may vary from time to time.

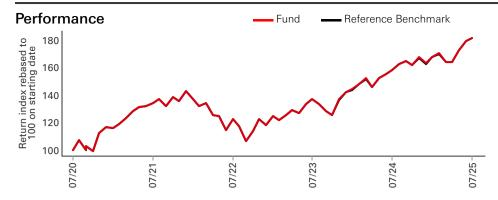
Past performance does not predict future returns. The figures are calculated in the share class base currency, dividend reinvested, net of fees.

This is a marketing communication. Please refer to the prospectus and to the KID before making any final investment decisions.

For definition of terms, please refer to the Glossary QR code and Prospectus.

Prior to 30/04/2025 the fund name was HSBC DEVELOPED WORLD SUSTAINABLE EQUITY UCITS ETF

Prior to 30/04/2025 the fund name was HSBC DEVELOPED Source: HSBC Asset Management, data as at 31 July 2025



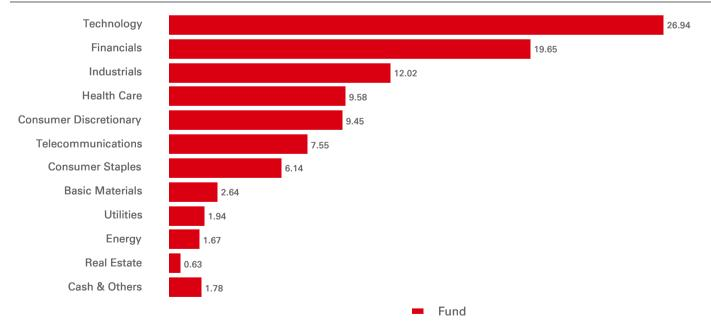
Performance (%)	YTD	1 month	3 months	6 months	1 year	3 years ann	5 years ann	10 years ann	Since inception ann
Fund	11.42	1.17	10.60	8.23	14.94	14.03	12.65		12.98
Reference Benchmark	11.33	1.18	10.54	8.15	14.86	13.98	12.61		12.94
Tracking difference	0.09	0.00	0.06	0.07	0.08	0.06	0.04		0.04
Tracking error					0.15	0.14	0.13		0.13

Rolling performance (%)					31/07/20- 31/07/21			
Fund	14.94	15.29	11.91	-8.66	33.91	 	 	
Reference Benchmark	14.86	15.22	11.88	-8.67	33.91	 	 	

Equity characteristics	Fund	Reference Benchmark
No. of holdings ex cash	760	760
Average market cap (USD Mil)	801,043	800,815
Price/earning ratio	17.79	17.79

Benchmark inforr	nation	
Index name	100% FTSE Deve	eloped ESG Low Carbon Select Index
Index currency		USD
Benchmark type		Net Return
Index Rebalancing	Frequency	Annually
TR Index Bloomber	g Ticker	ELCAWDN
TR Index Reuters R	IC	.TFTELCAWDNU

Sector allocation (%)



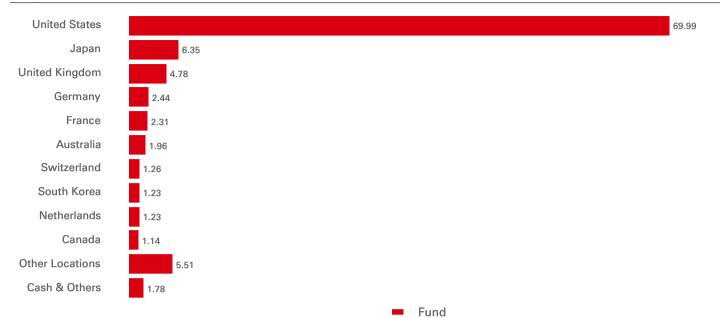
Past performance does not predict future returns. The figures are calculated in the share class base currency, dividend reinvested, net of fees.

Broad Market Index: FTSE Developed

Source: HSBC Asset Management, data as at 31 July 2025

Geographical allocation (%)

Citigroup Inc



Top 10 holdings	Location	Sector	Weight (%)
NVIDIA Corp	United States	Technology	8.90
Visa Inc	United States	Industrials	6.13
Johnson & Johnson	United States	Health Care	5.00
Apple Inc	United States	Technology	3.96
Cisco Systems Inc	United States	Telecommunications	3.40
Coca-Cola Co/The	United States	Consumer Staples	2.31
Amazon.com Inc	United States	Consumer Discretionary	1.56
Salesforce Inc	United States	Technology	1.34
Alphabet Inc	United States	Technology	1.28

Financials

United States

1.28

Exchange name	Listing date	Trading currency	Trading hours	Bloomberg ticker	Reuters RIC	iNAV Bloomberg	iNAV Reuters
LONDON STOCK EXCHANGE	10 Jul 2020	USD	08:00 - 16:30	HSWD LN	HSWD.L	HSWUSDIV	HSWDUSDINA V=SOLA
LONDON STOCK EXCHANGE	10 Jul 2020	GBP	08:00 - 16:30	HSWO LN	HSWO.L	HSWOGBIV	HSWOGBPINA V=SOLA
BORSA ITALIANA SPA	31 Jul 2020	EUR	09:00 - 17:35	HSWD IM	HSWD.MI	HSWEURIV	HSWDEURINA V=SOLA
NYSE EURONEXT - EURONEXT PARIS	03 Aug 2020	EUR	09:00 - 17:30	HSWD FP	HSWD.PA	HSWEURIV	HSWDEURINA V=SOLA
DEUTSCHE BOERSE AG-XETRA	05 Aug 2020	EUR	09:00 - 17:30	H41C GY	H41C.DE	HSWEURIV	HSWDEURINA V=SOLA
SIX SWISS EXCHANGE	02 Sep 2020	USD	09:00 - 17:30	HSWD SW	HSWD.S	HSWUSDIV	HSWDUSDINA V=SOLA
BOLSA INSTITUCIONAL DE VALORES	19 Oct 2020	MXN		HSWDN MM	HSWD.BIV		

Monthly report 31 July 2025 | HSWD LN | USD

		Broad market
Sustainability indicators	Fund	index
Carbon emissions intensity	46.68	97.85
Fossil fuel reserves intensity	442.03	857.08

Carbon emissions intensity - Carbon Intensity measures the quantity of carbon emission of a company (tonnes CO²e/USD million revenue) Source: S&P Global Trucost

Source: S&P Global Trucost

Fossil fuel reserves intensity - Fossil Fuel Reserves Intensity describes the quantities of greenhouse gas emissions that could be generated if the proven and probable fossil fuel reserves owned by companies were realised and burned. (tonnes CO²e/USD million Market Cap)

FTSE ESG Score	ESG score	E	S	G
Fund	4.1	4.0	4.0	4.2
Broad market index	3.6	3.3	3.5	3.9

Provides a measure of a company's exposure to, and management of, ESG issues in multiple dimensions. The ESG Ratings are comprised of an overall Rating that breaks down into underlying Pillar and Thematic Exposures and Scores. A higher number indicates a more favourable ESG profile in the view of FTSE.

Broad Market Index: FTSE Developed

Source: HSBC Asset Management, data as at 31 July 2025

Risk disclosures

- The Fund may invest in Emerging Markets, these markets are less established, and often more volatile, than developed markets and involve higher risks, particularly market, liquidity and currency risks.
- To the extent that the Fund seeks to replicate index performance by holding individual securities, there is no guarantee that its composition or performance will exactly match that of the target index at any given time ("tracking error").
- Derivatives may be used by the Fund, and these can behave unexpectedly. The pricing and volatility of many derivatives may diverge from strictly reflecting the pricing or volatility of their underlying reference(s), instrument or asset.
- Investment Leverage occurs when the economic exposure is greater than the amount invested, such as when derivatives are used. A Fund that employs leverage may experience greater gains and/or losses due to the amplification effect from a movement in the price of the reference source.
- Where overseas investments are held the rate of currency exchange may cause the value of such investments to go down as well as up.
- Further information on the potential risks can be found in the Key Information Document (KID) and/or the Prospectus or Offering Memorandum.

Follow us on:



HSBC Asset Management

E-mail: etf.client.services@hsbc.com Website: www.etf.hsbc.com For more information please contact us at E-mail:

Wholesale.clientservices@hsbc.com. www.assetmanagement.hsbc.com/uk To help improve our service and in the interests of security we may record and/ or monitor your communication with us.

Fund center



Glossarv



www.assetmanagement.hsbc.co.uk/en/ api/v1/download/document/ gb00b80qg615/gb/en/glossary

Index disclaimer

FTSE International Limited ("FTSE") © FTSE 2025. "FTSE®" is a trade mark of the London Stock Exchange Group companies and is used by FTSE International Limited under licence. All rights in the FTSE indices and / or FTSE ratings vest in FTSE and/or its licensors. Neither FTSE nor its licensors accept any liability for any errors or omissions in the FTSE indices and / or FTSE ratings or underlying data. No further distribution of FTSE Data is permitted without FTSE's express written consent.

Source: HSBC Asset Management, data as at 31 July 2025

Important information

The material contained herein is for marketing purposes and is for your information only. This document is not contractually binding nor are we required to provide this to you by any legislative provision. It does not constitute legal, tax or investment advice or a recommendation to any reader of this material to buy or sell investments. You must not, therefore, rely on the content of this document when making any investment decisions. This material is not intended for distribution to or use by any person or entity in any jurisdiction or country where such distribution or use would be contrary to law or regulation. This material is not and should not be construed as an offer to sell or the solicitation of an offer to purchase or subscribe to any investment.

Any views expressed were held at the time of preparation and are subject to change without notice. While any forecast, projection or target where provided is indicative only and not guaranteed in any way. HSBC Global Asset Management (UK) Limited accepts no liability for any failure to meet such forecast, projection or target.

This fund is a sub-fund of HSBC ETFs plc ("the Company"), an investment company with variable capital and segregated liability between sub-funds, incorporated in Ireland as a public limited company, and is authorised by the Central Bank of Ireland. The company is constituted as an umbrella fund, with segregated liability between sub-funds. Shares purchased on the secondary market cannot usually be sold directly back to the Company. Investors must buy and sell shares on the secondary market with the assistance of an intermediary (e.g. a stockbroker) and may incur fees for doing so. In addition, investors may pay more than the current Net Asset Value per share when buying shares and may receive less than the current Net Asset Value per Share when selling them. UK based investors in HSBC ETFs plc are advised that they may not be afforded some of the protections conveyed by the Financial Services and Markets Act (2000), ("the Act"). The Company is recognised in the United Kingdom by the Financial Conduct Authority under section 264 of the Act. The shares in HSBC ETFs plc have not been and will not be offered for sale or sold in the United States of America, its territories or possessions and all areas subject to its jurisdiction, or to United States Persons. Affiliated companies of HSBC Global Asset Management (UK) Limited may make markets in HSBC ETFs plc. All applications are made on the basis of the current HSBC ETFs plc Prospectus, relevant Key Investor Information Document ("KIID"), Supplementary Information Document (SID) and Fund supplement, and most recent annual and semi-annual reports, which can be obtained upon request free of charge from HSBC Global Asset Management (UK) Limited, 8 Canada Square, Canary Wharf, London, E14 5HQ. UK, or from a stockbroker or financial adviser. The indicative intra-day net asset value of the sub-fund[s] is available on at least one major market data vendor terminal such as Bloomberg, as well as on a wide range of websites that display stock market data, including www.reuter

Investors and potential investors should read and note the risk warnings in the prospectus, relevant KIID and Fund supplement (where available) and additionally, in the case of retail clients, the information contained in the supporting SID.

Further information about the Company including the Prospectus, the most recent annual and semi-annual reports of the Company and the latest share prices, may be obtained free of charge, in English, from the Administrator by emailing ifsinvestorqueries@hsbc.com, or by visiting www.etf.hsbc.com. Details of the underlying investments of the fund are available on www.etf.hsbc.com. The indicative intra-day net asset value of the fund is available on at least one major market data vendor terminal such as Bloomberg, as well as on a wide range of websites that display stock market data, including www.reuters.com.

The most recent Prospectus is available in English, German and French. Key Investor Information Document (KID) are available in the local language where they are registered.

To help improve our service and in the interests of security we may record and/or monitor your communication with us. HSBC Global Asset Management (UK) Limited provides information to Institutions, Professional Advisers and their clients on the investment products and services of the HSBC Group.

Approved for issue in the UK by HSBC Global Asset Management (UK) Limited, who are authorised and regulated by the Financial Conduct Authority. www.assetmanagement.hsbc.co.uk

Copyright © HSBC Global Asset Management (UK) Limited 2025. All rights reserved.

Further Information can be found in the prospectus and in our Key Investor Information Documents published in our Fund Centre at www.assetmanagement.hsbc.co.uk

Term: The management company cannot terminate the Fund unilaterally. The Board of Directors may furthermore decide to liquidate the Fund in certain circumstances set out in the prospectus and articles of incorporation of the Fund. Further additional and complete information (including but not limited to) investor rights, costs and charges, please refer to the prospectus.

Detailed information for article 8 and 9 sustainable investment products, as categorised under the Sustainable Finance Disclosure Regulation (SFDR), including; description of the environmental or social characteristics or the sustainable investment objective; methodologies used to assess, measure and monitor the environmental or social characteristics and the impact of the selected sustainable investments and; objectives and benchmark information,can be found at: https://www.assetmanagement.hsbc.co.uk/en/intermediary/investment-expertise/sustainable-investments/sustainable-investment-product-offering