

## **HSBC Global Investment Funds**

# ASIAN CURRENCIES BOND

Marketing communication | Monthly report 30 June 2025 | Share class ZD

This product is based overseas and is not subject to UK sustainable investment labelling and disclosure requirements.

## 🕉 Investment objective

The Fund aims to provide long term capital growth and income by investing in a portfolio of Asian bonds.

# Investment strategy

The Fund is actively managed.

In normal market conditions, the Fund will invest at least 70% of its assets in investment grade bonds, non-investment grade bonds and unrated bonds denominated in Asian currencies, issued or guaranteed by governments, government-related entities, supranational entities, and companies based in or carry out the larger part of their business in Asia.

The Fund may invest up to 10% of its assets in onshore and offshore Chinese bonds.

The Fund will not invest in any Chinese bonds which are non-investment grade bonds or invest more than 10% of its assets in securities issued by or guaranteed by any single sovereign issuer with a credit rating below investment grade.

Companies and/or issuers considered for inclusion within the Fund's portfolio will be subject to excluded activities in accordance with HSBC Asset Management's Responsible Investment Policies.

The Fund may invest up to 10% in convertible bonds and may invest in bank deposits and money market instruments for treasury purposes. The Fund may also invest up to 10% of its assets in other funds, including HSBC funds.

The Fund's primary currency exposure is to Asian currencies.

See the Prospectus for a full description of the investment objectives and derivative usage.

# 🖄 Main risks

- The value of investments and any income from them can go down as well as up and investors may not get back the amount originally invested
- Investing in assets denominated in a currency other than that of the investor's own currency exposes the value of the investment to exchange rate fluctuations
- The Fund invests in bonds whose value generally falls when interest rates rise. This risk is typically greater the longer the maturity of a bond investment and the higher its credit quality. The issuers of certain bonds, could become unwilling or unable to make payments on their bonds and default. Bonds that are in default may become hard to sell or worthless.

#### Share class details

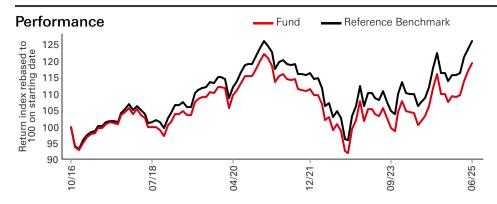
Share class detail	5
Key metrics	
NAV per share	USD 7.76
Performance 1 month	2.13%
Yield to maturity	3.43%
Fund facts	
UCITS V compliant	Yes
UK reporting fund status (UKRS)	Yes
ISA eligible	Yes
Dividend treatment	Distributing
Distribution frequency	Annually
Dividend ex-date	23 May 2025
Dividend yield <sup>1</sup>	2.84%
Last paid dividend	0.219938
Dealing frequency	Daily
Valuation time	17:00 Luxembourg
Share class base currency	USD
Domicile	Luxembourg
Inception date	25 October 2016
Fund size	USD 48,334,416
Reference 10	0% Markit iBoxx Pan
benchmark Asia	Bond ex China & HK
Managers	Jessica Wu
	Fouad Mouadine
Fees and expenses	
Minimum initial investment <sup>2</sup>	USD 1,000,000
Ongoing charge figure <sup>3</sup>	0.249%
Codes	0.24570
ISIN	LU0210636576
Bloomberg ticker	HSASCZD LX
SEDOL	B2PX3M0
<sup>1</sup> Dividend Yield: represent distributed income over the the fund's current Net Ass <sup>2</sup> Please note that initial m may vary across different <sup>3</sup> Ongoing Charges Figure over a year. The figure inc	s the ratio of he last 12 months to set Value. inimum subscription distributors is based on expenses

management charge but not the transaction costs. Such figures may vary from time to time.

Past performance does not predict future returns. The figures are calculated in the share class base currency, dividend reinvested, net of fees.

This is a marketing communication. Please refer to the prospectus and to the KID before making any final investment decisions. For definition of terms, please refer to the Glossary QR code and Prospectus. Source: HSBC Asset Management, data as at 30 June 2025

#### HSBC Global Investment Funds ASIAN CURRENCIES BOND Monthly report 30 June 2025 | Share class ZD



Since

									inception
Performance (%)	YTD	1 month	3 months	6 months	1 year	3 years ann	5 years ann	10 years ann	ann
ZD	10.86	2.13	8.73	10.86	15.68	6.43	1.03		1.95
Reference Benchmark	10.54	1.86	8.26	10.54	15.96	6.98	1.56		2.61

Rolling performance (%)	30/06/24- 30/06/25	30/06/23- 30/06/24	30/06/22- 30/06/23	30/06/21- 30/06/22	30/06/20- 30/06/21	30/06/19- 30/06/20			30/06/16- 30/06/17	30/06/15- 30/06/16
ZD	15.68	-0.15	4.37	-13.50	0.94	5.49	7.65	0.24		
Reference Benchmark	15.96	0.46	5.11	-13.58	2.11	5.91	8.92	0.99		

3-Year Risk Measures	ZD	Reference Benchmark	5-Year Risk Measures	ZD	Reference Benchmark
Volatility	11.39%	11.19%	Volatility	9.92%	9.81%
Sharpe ratio	0.16	0.21	Sharpe ratio	-0.18	-0.13
Tracking error	0.71%		Tracking error	0.69%	
Information ratio	-0.78		Information ratio	-0.77	

		Reference	
Fixed Income Characteristics	Fund	Benchmark	Relative
No. of holdings ex cash	162	1,952	
Yield to worst	3.42%	3.35%	0.07%
Yield to maturity	3.43%	3.35%	0.08%
Modified duration to worst	8.27	7.80	0.48
Option adjusted spread duration	8.33	7.77	0.56
Average maturity	10.97	10.62	0.35
Average Credit Quality	A+/A	A+/A	
Number of issuers	24	55	

Credit rating (%)	Fund	Reference Benchmark	Relative	Maturity Breakdown (Option adjusted
AAA	18.14	24.09	-5.95	duration)
AA	22.43	21.24	1.19	0-2 years
A	18.23	14.49	3.75	2-5 years
BBB	39.25	34.31	4.94	5-10 years
NR	1.64	5.87	-4.22	10+ years
Cash	0.31		0.31	Total

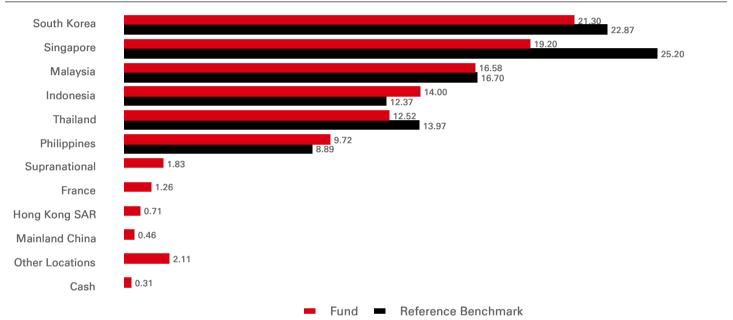
Maturity Breakdown (Option adjusted duration)	Fund	Reference Benchmark	Relative
0-2 years	0.05	0.21	-0.16
2-5 years	0.81	0.74	0.07
5-10 years	2.56	1.57	1.00
10+ years	4.92	5.34	-0.41
Total	8.35	7.85	0.49

## HSBC Global Investment Funds ASIAN CURRENCIES BOND

Monthly report 30 June 2025 | Share class ZD

		Relative
25.59	25.24	0.35
24.75	22.83	1.92
18.14	16.70	1.44
14.11	13.97	0.14
13.75	12.37	1.37
8.88	8.89	-0.01
0.75		0.75
0.49		0.49
0.01		0.01
0.00		0.00
-6.48		-6.48
	18.14        14.11        13.75        8.88        0.75        0.49        0.01        0.00	24.75  22.83    18.14  16.70    14.11  13.97    13.75  12.37    8.88  8.89    0.75     0.49     0.01     0.00

#### Geographical allocation (%)



		Reference	
Sector allocation (%)	Fund	Benchmark	Relative
Sovereign	90.76	93.66	-2.90
Banks	2.95	2.87	0.09
Multi-national	1.83		1.83
Electric	1.24	0.15	1.09
Engineering&construction	0.79	0.03	0.76
Diversified Finan serv	0.46	1.16	-0.70
Insurance	0.42	0.02	0.41
Reits	0.42		0.42
Telecommunications	0.41		0.41
Commercial Services	0.41	0.42	-0.01
Other Sectors		1.71	-1.71
Cash	0.31		0.31

# HSBC Global Investment Funds ASIAN CURRENCIES BOND

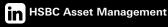
Monthly report 30 June 2025 | Share class ZD

Top 10 holdings	Weight (%)
MALAYSIA GOVT 3.828 05/07/34	4.10
SINGAPORE GOV'T 3.375 01/05/34	3.84
INDONESIA GOV'T 6.500 15/07/30	3.25
KOREA TRSY BD 3.000 10/12/34	2.93
INDONESIA GOV'T 6.750 15/07/35	2.93
PHILIPPINE GOV'T 6.375 28/04/35	2.87
SINGAPORE GOV'T 2.750 01/03/35	2.44
KOREA TRSY BD 2.875 10/09/44	2.30
INDONESIA GOV'T 6.625 15/02/34	2.18
KOREA TRSY BD 1.375 10/06/30	1.84

## **Risk disclosures**

- The Fund may invest in Emerging Markets, these markets are less established, and often more volatile, than developed markets and involve higher risks, particularly market, liquidity and currency risks.
- Derivatives may be used by the Fund, and these can behave unexpectedly. The pricing and volatility of many derivatives may diverge from strictly reflecting the pricing or volatility of their underlying reference(s), instrument or asset.
- Investment Leverage occurs when the economic exposure is greater than the amount invested, such as when derivatives are used. A Fund that employs leverage may experience greater gains and/or losses due to the amplification effect from a movement in the price of the reference source.
- Where overseas investments are held the rate of currency exchange may cause the value of such investments to go down as well as up.
- Further information on the potential risks can be found in the Key Information Document (KID) and/or the Prospectus or Offering Memorandum.

Follow us on:



UK Investor/Adviser E-mail: wholesale.clientservices@hsbc.com Lines are open 9am to 5pm Monday to Friday (excluding public holidays). To help the ACD and the Administrator continually improve their services and in the interests of security, they may monitor and/or record your communications with them.

#### Glossary



www.assetmanagement.hsbc.co.uk/en/ api/v1/download/document/ gb00b80qg615/gb/en/glossary

### Index disclaimer

Neither Markit, its Affiliates or any third party data provider makes any warranty, express or implied, as to the accuracy, completeness or timeliness of the data contained herewith nor as to the results to be obtained by recipients of the data. Neither Markit, its Affiliates nor any data provider shall in any way be liable to any recipient of the data for any inaccuracies, errors or omissions in the Markit data, regardless of cause, or for any damages (whether direct or indirect) resulting therefrom. Markit has no obligation to update, modify or amend the data or to otherwise notify a recipient thereof in the event that any matter stated herein changes or subsequently becomes inaccurate. Without limiting the foregoing, Markit, its Affiliates, or any third party data provider shall have no liability whatsoever to you, whether in contract (including under an indemnity), in tort (including negligence), under a warranty, under statute or otherwise, in respect of any loss or damage suffered by you as a result of or in connection with any opinions, recommendations, forecasts, judgments, or any other conclusions, or any course of action determined, by you or any third party, whether or not based on the content, information or materials contained herein. Copyright © 2025, Markit Indices Limited.

### **Benchmark disclosure**

The Investment Advisor will use its discretion to invest in securities not included in the reference benchmark based on active investment management strategies and specific investment opportunities. It is foreseen that a significant percentage of the Fund's investments will be components of the reference benchmark. However, their weightings may deviate materially from those of the reference benchmark. The deviation of the Fund's underlying investments' weightings relative to the benchmark are monitored, but not constrained, to a defined range.

#### Source: HSBC Asset Management, data as at 30 June 2025

## Important information

The material contained herein is for marketing purposes and is for your information only. This document is not contractually binding nor are we required to provide this to you by any legislative provision. It does not constitute legal, tax or investment advice or a recommendation to any reader of this material to buy or sell investments. You must not, therefore, rely on the content of this document when making any investment decisions. This material is not intended for distribution to or use by any person or entity in any jurisdiction or country where such distribution or use would be contrary to law or regulation. This material is not and should not be construed as an offer to sell or the solicitation of an offer to purchase or subscribe to any investment.

Any views expressed were held at the time of preparation and are subject to change without notice. While any forecast, projection or target where provided is indicative only and not guaranteed in any way. HSBC Global Asset Management (UK) Limited accepts no liability for any failure to meet such forecast, projection or target.

This fund is a sub-fund of the HSBC Global Investment Funds, a Luxembourg domiciled Société d'investissement à Capital Variable (SICAV). UK based investors in HSBC Global Investment Funds are advised that they may not be afforded some of the protections conveyed by the provisions of the Financial Services and Markets Act 2000. HSBC Global Investment Funds is recognised in the United Kingdom by the Financial Conduct Authority under section 264 of the Act. The shares in HSBC Global Investment Funds have not been and will not be offered for sale or sold in the United States of America, its territories or possessions and all areas subject to its jurisdiction, or to United States Persons. All applications are made on the basis of the current HSBC Global Investment Funds (Key Investor Information Document (KIID), Supplementary Information Document (SID) and most recent annual and semi-annual reports, which can be obtained upon request free of charge from HSBC Global Asset Management (UK) Limited, 8 Canada Square, Canary Wharf, London, E14 5HO. UK, or the local distributors. Investors and potential investors should read and note the risk warnings in the prospectus and relevant KIID and additionally, in the case of retail clients, the information contained in the supporting SID. Further information about the Company including the Prospectus, the most recent annual and semi-annual reports of the Company and the latest share prices, may be obtained free of charge, in English, from the Registrar and Transfer Agent by emailing amgtransferagency@lu.hsbc.com , or by visiting www.global.assetmanagement.hsbc.com.

The most recent Prospectus is available in English and German. Key Investor Information Document (KID) are available in the local language where they are registered.

To help improve our service and in the interests of security we may record and/or monitor your communication with us. HSBC Global Asset Management (UK) Limited provides information to Institutions, Professional Advisers and their clients on the investment products and services of the HSBC Group.

Approved for issue in the UK by HSBC Global Asset Management (UK) Limited, who are authorised and regulated by the Financial Conduct Authority. www.assetmanagement.hsbc.co.uk

Copyright © HSBC Global Asset Management (UK) Limited 2025. All rights reserved.

Further Information can be found in the prospectus and in our Key Investor Information Documents published in our Fund Centre at www.assetmanagement.hsbc.co.uk

Term: The management company cannot terminate the Fund unilaterally. The Board of Directors may furthermore decide to liquidate the Fund in certain circumstances set out in the prospectus and articles of incorporation of the Fund.Further additional and complete information (including but not limited to) investor rights, costs and charges, please refer to the prospectus.