

HSBC Global Investment Funds

GLOBAL HIGH YIELD BOND

Marketing communication | Monthly report 31 July 2025 | Share class ZQ1HEUR

This product is based overseas and is not subject to UK sustainable investment labelling and disclosure requirements.

Investment objective

The Fund aims to provide capital growth and income by investing in a portfolio of non-investment grade bonds (denominated in US dollars).

Investment strategy

The Fund is actively managed. In normal market conditions, the Fund will invest at least 90% of its assets in non-investment grade bonds and other high yielding bonds (including unrated bonds) issued or guaranteed by governments, government-related entities, state sponsored enterprises, local or regional governments, supranational entities and by companies. The Fund may invest up to 30% in investment grade bonds to manage liquidity and up to 10% in asset-backed securities. The Fund may invest up to 10% in onshore Chinese bonds. Issuers considered for inclusion within the Fund's portfolio will be subject to excluded activities in accordance with HSBC Asset Management's Responsible Investment Policies The Fund may invest up to 10% in securities issued by or guaranteed by any single government issuer with a credit rating below investment grade. The Fund may invest up to 10% in convertible bonds and up to 15% in contingent convertible securities. The Fund may invest up to 10% in other funds. The Fund will normally hedge non-USD exposures into USD. The exposure to non-USD currencies will be up to 20% of assets. See the Prospectus for a full description of the investment objectives and derivative usage.

🖄 Main risks

- The value of investments and any income from them can go down as well as up and investors may not get back the amount originally invested
- Investing in assets denominated in a currency other than that of the investor's own currency exposes the value of the investment to exchange rate fluctuations
- The Fund invests in bonds whose value generally falls when interest rates rise. This risk is typically greater the longer the maturity of a bond investment and the higher its credit quality. The issuers of certain bonds, could become unwilling or unable to make payments on their bonds and default. Bonds that are in default may become hard to sell or worthless.

Share class details

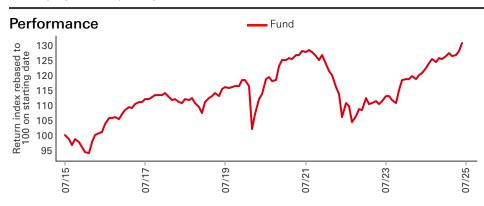
| Share class detail | IS |
|--|--------------------------------|
| Key metrics | |
| NAV per share | EUR 7.51 |
| Performance 1 month | -0.08% |
| Yield to maturity | 6.31% |
| Fund facts | |
| UCITS V compliant | Yes |
| UK reporting fund status (UKRS) | Yes |
| ISA eligible | Yes |
| Dividend treatment | Distributing |
| Distribution frequency | Quarterly |
| Dividend ex-date | 26 June 2025 |
| Dividend yield ¹ | 5.99% |
| Last paid dividend | 0.111786 |
| Dealing frequency | Daily |
| Valuation time | 17:00 Luxembourg |
| Share class base currency | y EUR |
| Domicile | Luxembourg |
| Inception date | 24 December 2014 |
| Fund size | USD 916,012,772 |
| Managers | Ricky Liu |
| Fees and expenses | |
| Minimum initial investment ² | USD 1,000,000 |
| Ongoing charge figure ³ | 0.210% |
| Codes | |
| ISIN | LU1135521075 |
| Bloomberg ticker | HSDZQEU LX |
| SEDOL | BT9Q8C9 |
| ¹ Dividend Yield: represent distributed income over the the fund's current Net As: ² Please note that initial m | ne last 12 months to set Value |

distributed income over the last 12 months to the fund's current Net Asset Value. ²Please note that initial minimum subscription may vary across different distributors ³Ongoing Charges Figure is an estimate due to a change of fee structure.

Past performance does not predict future returns. The figures are calculated in the share class base currency, dividend reinvested, net of fees.

This is a marketing communication. Please refer to the prospectus and to the KID before making any final investment decisions. For definition of terms, please refer to the Glossary QR code and Prospectus. Source: HSBC Asset Management, data as at 31 July 2025

HSBC Global Investment Funds GLOBAL HIGH YIELD BOND Monthly report 31 July 2025 | Share class ZQ1HEUR



| Performance (%) | YT | D 1 mon | th 3 month | ns 6 montl | hs 1 ye | ar 3y | ears ann | 5 years | ann 10 |) years ann |
|-------------------------|-----------------------|-----------------------|-----------------------|-----------------------|---------|-----------------------|----------|---------|--------|-------------|
| ZQ1HEUR | 4.1 | 0 -0.0 | 8 2.8 | 34 3.1 | 6 6.5 | 58 | 5.68 | • | 1.91 | 2.70 |
| Rolling performance (%) | 31/07/24- 31/07/25 | 31/07/23- 31/07/24 | 31/07/22- 31/07/23 | 31/07/21- 31/07/22 | | 31/07/19- 31/07/20 | | | | |
| ZQ1HEUR | 6.58 | 8.49 | 2.06 | -13.53 | 7.72 | 2.43 | 3.58 | -0.10 | 8.20 | 31/07/10 |

| 3-Year Risk Measures | ZQ1HEUR | Reference Benchmark | 5-Year Risk Measures | ZQ1HEUR | Reference Benchmark |
|----------------------|---------|------------------------|----------------------|---------|------------------------|
| Volatility | 5.49% | | Volatility | 6.55% | |
| Sharpe ratio | 0.50 | | Sharpe ratio | 0.06 | |

| | | Reference | |
|---------------------------------|--------|-----------|----------|
| Fixed Income Characteristics | Fund | Benchmark | Relative |
| No. of holdings ex cash | 417 | 2,323 | |
| Average coupon rate | 6.71 | 6.15 | 0.57 |
| Yield to worst | 5.74% | 5.94% | -0.20% |
| Option adjusted duration | 2.72 | 2.84 | -0.13 |
| Modified duration to worst | 2.92 | 2.98 | -0.06 |
| Option adjusted spread duration | 2.90 | 2.83 | 0.07 |
| Average maturity | 3.62 | 3.53 | 0.09 |
| Average Credit Quality | BB/BB- | BB-/B+ | |
| Number of issuers | 284 | 1062 | |
| | | | |

| | | Reference | |
|-------------------|-------|-----------|----------|
| Credit rating (%) | Fund | Benchmark | Relative |
| AAA | 0.00 | | 0.00 |
| AA | 1.10 | | 1.10 |
| BBB | 2.00 | 0.48 | 1.52 |
| BB | 57.19 | 59.56 | -2.37 |
| В | 32.57 | 37.58 | -5.00 |
| ССС | 2.92 | 1.80 | 1.12 |
| СС | | 0.03 | -0.03 |
| NR | | 0.02 | -0.02 |
| Cash | 4.21 | 0.52 | 3.69 |

| Sleeve Maturity | Reference | | |
|-----------------|-----------|-----------|----------|
| Breakdown (%) | Fund | Benchmark | Relative |
| USD | 69.08 | 75.09 | -6.01 |
| EUR | 21.76 | 24.83 | -3.08 |
| Overlay | 9.17 | | 9.17 |
| EM | 0.00 | 0.08 | -0.08 |
| EM | 0.00 | 0.08 | |


Past performance does not predict future returns. The figures are calculated in the share class base currency, dividend reinvested, net of fees. The benchmark data is that of the reference benchmark of the fund, as this data is calculated at fund level rather than share class level. The reference benchmark of the fund is 100% ICE BofA BB-B Developed Market High Yield Constrained Index (USD Hedged) Source: HSBC Asset Management, data as at 31 July 2025

HSBC Global Investment Funds GLOBAL HIGH YIELD BOND Monthly report 31 July 2025 | Share class ZQ1HEUR

| Maturity Breakdown (Option adjusted duration) | Fund | Reference Benchmark | Relative |
|---|------|------------------------|----------|
| 0-2 years | 0.21 | 0.23 | -0.02 |
| 2-5 years | 1.83 | 1.87 | -0.04 |
| 5-10 years | 0.61 | 0.64 | -0.03 |
| 10+ years | 0.06 | 0.10 | -0.04 |
| Total | 2.72 | 2.84 | -0.13 |

| Currency Allocation (%) | Fund | Reference Benchmark | Relative |
|-------------------------|-------|------------------------|----------|
| USD | 99.42 | 100.00 | -0.58 |
| EUR | 0.55 | 0.00 | 0.55 |
| GBP | 0.03 | 0.00 | 0.03 |
| HKD | 0.00 | 0.00 | 0.00 |
| MXN | 0.00 | 0.00 | 0.00 |
| ZAR | 0.00 | 0.00 | 0.00 |
| AUD | 0.00 | 0.00 | 0.00 |
| CHF | 0.00 | 0.00 | 0.00 |
| SGD | 0.00 | 0.00 | 0.00 |
| CAD | 0.00 | 0.00 | 0.00 |
| Other Currencies | 0.00 | 0.00 | 0.00 |

Geographical allocation (%)



| | | Reference | | | | |
|------------------------|-------|-----------|----------|--|--|--|
| Sector allocation (%) | Fund | Benchmark | Relative | | | |
| Consumer Cyclical | 13.82 | 20.29 | -6.47 | | | |
| Communications | 13.78 | 14.65 | -0.88 | | | |
| FINANCIAL INSTITUTIONS | 12.27 | 11.95 | 0.32 | | | |
| Consumer Non Cyclical | 9.93 | 12.05 | -2.12 | | | |
| Capital Goods | 9.15 | 9.53 | -0.39 | | | |
| Energy | 9.14 | 9.13 | 0.01 | | | |
| Basic Industry | 6.57 | 6.22 | 0.36 | | | |
| Mutual Fund | 6.12 | | 6.12 | | | |
| Technology | 5.65 | 6.03 | -0.38 | | | |
| Utility | 3.73 | 3.83 | -0.09 | | | |
| Other Sectors | 5.64 | 5.81 | -0.17 | | | |
| Cash | 4.21 | 0.52 | 3.69 | | | |

The benchmark data is that of the reference benchmark of the fund, as this data is calculated at fund level rather than share class level. The reference benchmark of the fund is 100% ICE BofA BB-B Developed Market High Yield Constrained Index (USD Hedged) Source: HSBC Asset Management, data as at 31 July 2025

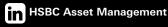
HSBC Global Investment Funds GLOBAL HIGH YIELD BOND Monthly report 31 July 2025 | Share class ZQ1HEUR

| Top 10 holdings | Weight (%) |
|---------------------------------|------------|
| CCO HOLDINGS LLC 7.375 01/03/31 | 1.39 |
| TENET HEALTHCARE 6.125 01/10/28 | 0.77 |
| VENTURE GLOBAL L 9.875 01/02/32 | 0.68 |
| FRONTIER COMMUNI 8.625 15/03/31 | 0.64 |
| PERMIAN RESR OPR 7.000 15/01/32 | 0.63 |
| SHIFT4 PAYMENTS 5.500 15/05/33 | 0.60 |
| BAYER AG 6.625 25/09/83 | 0.58 |
| LEVEL 3 FIN INC 6.875 30/06/33 | 0.57 |
| CQP HOLDCO LP/BI 7.500 15/12/33 | 0.56 |
| SUNOCO LP 7.250 01/05/32 | 0.55 |

Risk disclosures

- The Fund may invest in Emerging Markets, these markets are less established, and often more volatile, than developed markets and involve higher risks, particularly market, liquidity and currency risks.
- Derivatives may be used by the Fund, and these can behave unexpectedly. The pricing and volatility of many derivatives may diverge from strictly reflecting the pricing or volatility of their underlying reference(s), instrument or asset.
- Investment Leverage occurs when the economic exposure is greater than the amount invested, such as when derivatives are used. A Fund that employs leverage may experience greater gains and/or losses due to the amplification effect from a movement in the price of the reference source.
- Where overseas investments are held the rate of currency exchange may cause the value of such investments to go down as well as up.
- Further information on the potential risks can be found in the Key Information Document (KID) and/or the Prospectus or Offering Memorandum.

Follow us on:



UK Investor/Adviser E-mail: wholesale.clientservices@hsbc.com Lines are open 9am to 5pm Monday to Friday (excluding public holidays). To help the ACD and the Administrator continually improve their services and in the interests of security, they may monitor and/or record your communications with them.

Glossary



www.assetmanagement.hsbc.co.uk/en/ api/v1/download/document/ gb00b80qg615/gb/en/glossary

Index disclaimer

Source ICE Data Indices, LLC ("ICE DATA"), is used with permission. ICE DATA, ITS AFFILIATES AND THEIR RESPECTIVE THIRD PARTY SUPPLIERS DISCLAIM ANY AND ALL WARRANTIES AND REPRESENTATIONS, EXPRESS AND/OR IMPLIED, INCLUDING ANY WARRANTIES OF MERCHANTABILITY OR FITNESS FOR A PARTICULAR PURPOSE OR USE, INCLUDING THE INDICES, INDEX DATA AND ANY DATA INCLUDED IN, RELATED TO, OR DERIVED THEREFROM. NEITHER ICE DATA, ITS AFFILIATES NOR THEIR RESPECTIVE THIRD PARTY SUPPLIERS SHALL BE SUBJECT TO ANY DAMAGES OR LIABILITY WITH RESPECT TO THE ADEQUACY, ACCURACY, TIMELINESS OR COMPLETENESS OF THE INDICES OR THE INDEX DATA OR ANY COMPONENT THEREOF, AND THE INDICES AND INDEX DATA AND ALL COMPONENTS THEREOF ARE PROVIDED ON AN "AS IS" BASIS AND YOUR USE IS AT YOUR OWN RISK. ICE DATA, ITS AFFILIATES AND THEIR RESPECTIVE THIRD PARTY SUPPLIERS DO NOT SPONSOR, ENDORSE, OR RECOMMEND HSBC Asset Management, OR ANY OF ITS PRODUCTS OR SERVICES.

Benchmark disclosure

The Investment Advisor will use its discretion to invest in securities not included in the reference benchmark based on active investment management strategies and specific investment opportunities. It is foreseen that a significant percentage of the Fund's investments will be components of the reference benchmark. However, their weightings may deviate materially from those of the reference benchmark. The deviation of the Fund's performance and underlying investments' weightings relative to the benchmark are monitored, but not constrained, to a defined range.

Source: HSBC Asset Management, data as at 31 July 2025

Important information

The material contained herein is for marketing purposes and is for your information only. This document is not contractually binding nor are we required to provide this to you by any legislative provision. It does not constitute legal, tax or investment advice or a recommendation to any reader of this material to buy or sell investments. You must not, therefore, rely on the content of this document when making any investment decisions. This material is not intended for distribution to or use by any person or entity in any jurisdiction or country where such distribution or use would be contrary to law or regulation. This material is not and should not be construed as an offer to sell or the solicitation of an offer to purchase or subscribe to any investment.

Any views expressed were held at the time of preparation and are subject to change without notice. While any forecast, projection or target where provided is indicative only and not guaranteed in any way. HSBC Global Asset Management (UK) Limited accepts no liability for any failure to meet such forecast, projection or target.

This fund is a sub-fund of the HSBC Global Investment Funds, a Luxembourg domiciled Société d'investissement à Capital Variable (SICAV). UK based investors in HSBC Global Investment Funds are advised that they may not be afforded some of the protections conveyed by the provisions of the Financial Services and Markets Act 2000. HSBC Global Investment Funds is recognised in the United Kingdom by the Financial Conduct Authority under section 264 of the Act. The shares in HSBC Global Investment Funds have not been and will not be offered for sale or sold in the United States of America, its territories or possessions and all areas subject to its jurisdiction, or to United States Persons. All applications are made on the basis of the current HSBC Global Investment Funds (Key Investor Information Document (KIID), Supplementary Information Document (SID) and most recent annual and semi-annual reports, which can be obtained upon request free of charge from HSBC Global Asset Management (UK) Limited, 8 Canada Square, Canary Wharf, London, E14 5HO. UK, or the local distributors. Investors and potential investors should read and note the risk warnings in the prospectus and relevant KIID and additionally, in the case of retail clients, the information contained in the supporting SID. Further information about the Company including the Prospectus, the most recent annual and semi-annual reports of the Company and the latest share prices, may be obtained free of charge, in English, from the Registrar and Transfer Agent by emailing amgtransferagency@lu.hsbc.com , or by visiting www.global.assetmanagement.hsbc.com.

The most recent Prospectus is available in English and German. Key Investor Information Document (KID) are available in the local language where they are registered.

To help improve our service and in the interests of security we may record and/or monitor your communication with us. HSBC Global Asset Management (UK) Limited provides information to Institutions, Professional Advisers and their clients on the investment products and services of the HSBC Group.

Approved for issue in the UK by HSBC Global Asset Management (UK) Limited, who are authorised and regulated by the Financial Conduct Authority. www.assetmanagement.hsbc.co.uk

Copyright © HSBC Global Asset Management (UK) Limited 2025. All rights reserved.

Further Information can be found in the prospectus and in our Key Investor Information Documents published in our Fund Centre at www.assetmanagement.hsbc.co.uk

Term: The management company cannot terminate the Fund unilaterally. The Board of Directors may furthermore decide to liquidate the Fund in certain circumstances set out in the prospectus and articles of incorporation of the Fund.Further additional and complete information (including but not limited to) investor rights, costs and charges, please refer to the prospectus.