

# HSBC Global Investment Funds

# GLOBAL EMERGING MARKETS LOCAL DEBT

Marketing communication | Monthly report 31 July 2025 | Share class XCOEUR

This product is based overseas and is not subject to UK sustainable investment labelling and disclosure requirements.

# Jinvestment objective

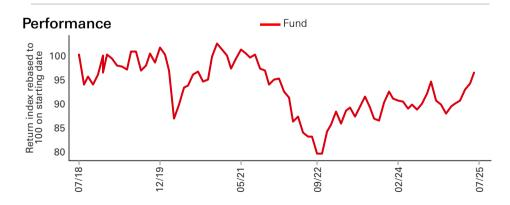
The Fund aims to provide capital growth and income by investing in a portfolio of emerging market bonds (denominated in local currencies).

# Investment strategy

The Fund is actively managed. In normal market conditions, the Fund will primarily invest its assets in investment grade bonds and non-investment grade bonds issued or guaranteed by governments, government-related entities, supranational entities and by companies that are based in emerging markets, as well as currency forwards and non-deliverable forwards. The Fund may invest in securities denominated in US Dollar (USD) or currencies from countries within the Organisation for Economic Co-operation and Development. The Fund may invest up to 10% in onshore Chinese bonds which are issued within the People's Republic of China and traded on the China Interbank Bond Market. Issuers considered for inclusion within the Fund's portfolio will be subject to excluded activities in accordance with HSBC Asset Management's Responsible Investment Policies, which may change from time to time. The Fund may invest up to 10% in convertible bonds, up to 10% in other funds, may invest in bank deposits and money market instruments for treasury purposes and up to 10% in total return swaps. See the Prospectus for a full description of the investment objectives and derivative usage.

# 🖄 Main risks

- The value of investments and any income from them can go down as well as up and investors may not get back the amount originally invested
- Investing in assets denominated in a currency other than that of the investor's own currency exposes the value of the investment to exchange rate fluctuations
- The Fund invests in bonds whose value generally falls when interest rates rise. This risk is typically greater the longer the maturity of a bond investment and the higher its credit quality. The issuers of certain bonds, could become unwilling or unable to make payments on their bonds and default. Bonds that are in default may become hard to sell or worthless.



### Share class details

Shale class details	>
Key metrics	
NAV per share	EUR 9.50
Performance 1 month	-1.45%
Yield to maturity	6.53%
Fund facts	
UCITS V compliant	Yes
UK reporting fund status (UKRS)	Yes
ISA eligible	Yes
Dividend treatment	Accumulating
Dealing frequency	Daily
Valuation time	17:00 Luxembourg
Share class base currency	EUR
Domicile	Luxembourg
Inception date	12 July 2018
Fund size	USD 2,121,406,125
Managers	Hugo Novaro Tadashi Sueyoshi
Fees and expenses	
Minimum initial investment <sup>1</sup>	USD 5,000,000
Ongoing charge figure <sup>2</sup>	0.810%
Codes	
ISIN	LU1827011229
Bloomberg ticker	HSGXCOE LX
SEDOL	BF3SLK2
<sup>1</sup> Please note that initial mir may vary across different of	

may vary across different distributors <sup>2</sup>Ongoing Charges Figure is an estimate due to a change of fee structure.

Past performance does not predict future returns. The figures are calculated in the share class base currency, dividend reinvested, net of fees.

This is a marketing communication. Please refer to the prospectus and to the KID before making any final investment decisions. For definition of terms, please refer to the Glossary QR code and Prospectus. Source: HSBC Asset Management, data as at 31 July 2025

Performance (%)	т	D 1 mont	th 3 month	ns 6 montl	ns 1ye	ar 3 years	ann 5 yea	urs ann 10 y	ears ann	Since inception ann
XCOEUR	8.0	)7 -1.4	5 2.2	.1 6.3	30 5.6	61 <sup>4</sup>	4.53	-0.22		-0.72
Rolling performance (%)	31/07/24- 31/07/25	31/07/23- 31/07/24	31/07/22- 31/07/23	31/07/21- 31/07/22	31/07/20- 31/07/21	31/07/19- 31/07/20	31/07/18- 31/07/19	31/07/17- 31/07/18	31/07/16- 31/07/17	31/07/15- 31/07/16
XCOEUR	5.61	-1.60	9.91	-16.37	3.52	-4.76	0.62			
3-Year Risk Measures		XCOEUF	-	Reference enchmark	5-Year Ris	k Measures	5	XCOE	UR	Reference Benchmark
Volatility		8.06%			Volatility			8.16	1%	
Sharpe ratio		0.20			Sharpe ratio	C		-0.	21	

	Белсптагк	Relative
78	416	
2.84	2.82	0.02
6.53%	6.41%	0.12%
2.58	2.69	-0.12
2.52	2.65	-0.13
-0.17	0.00	-0.17
3.82	3.83	-0.01
AA-/A+	AA-/A+	
	78 2.84 6.53% 2.58 2.52 -0.17 3.82	2.842.826.53%6.41%2.582.692.522.65-0.170.003.823.83

Fund	Reference Benchmark	Relative
1.30	0.00	1.30
2.46	2.49	-0.03
8.43	16.24	-7.81
20.05	21.33	-1.29
10.50	9.63	0.87
0.00	0.30	-0.30
58.60	50.00	8.60
-1.33		-1.33
	1.30 2.46 8.43 20.05 10.50 0.00 58.60	Fund         Benchmark           1.30         0.00           2.46         2.49           8.43         16.24           20.05         21.33           10.50         9.63           0.00         0.30           58.60         50.00

Maturity Breakdown (%)	Fund	Reference Benchmark	Relative
0-2 years	62.55	58.10	4.45
2-5 years	5.15	13.91	-8.76
5-10 years	18.32	16.73	1.59
10+ years	13.99	11.26	2.72
Total	100.00	100.00	0.00

Past performance does not predict future returns. The figures are calculated in the share class base currency, dividend reinvested, net of fees.

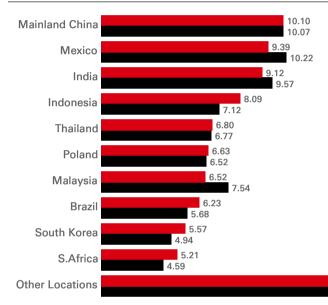
The benchmark data is that of the reference benchmark of the fund, as this data is calculated at fund level rather than share class level. The reference benchmark of the fund is 50% JP Morgan Emerging Local Market Index+ 50% JP Morgan Government Bond Index Emerging Market Global Diversified Source: HSBC Asset Management, data as at 31 July 2025

# HSBC Global Investment Funds GLOBAL EMERGING MARKETS LOCAL DEBT

Monthly report 31 July 2025 | Share class XCOEUR

Currency Allocation (%)	Fund	Reference Benchmark	Relative
CNY	10.10	10.07	0.03
MXN	9.76	10.22	-0.46
INR	9.12	9.57	-0.45
IDR	8.09	7.12	0.96
ТНВ	6.80	6.77	0.02
PLN	6.60	6.52	0.08
MYR	6.52	7.54	-1.02
BRL	5.30	5.68	-0.38
ZAR	4.63	4.59	0.04
CZK	4.39	4.44	-0.05
Other Currencies	28.70	27.47	1.23

### Geographical allocation (%)



#### Fund Reference Benchmark

26.35

26.97

	Reference				
Sector allocation (%)	Fund	Benchmark	Relative		
Government	42.83	50.00	-7.17		
Over the Counter	-0.10	0.00	-0.10		
Cash	58.60	50.00	8.60		
Cash Offset	-1.33		-1.33		

The benchmark data is that of the reference benchmark of the fund, as this data is calculated at fund level rather than share class level. The reference benchmark of the fund is 50% JP Morgan Emerging Local Market Index+ 50% JP Morgan Government Bond Index Emerging Market Global Diversified Source: HSBC Asset Management, data as at 31 July 2025

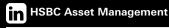
### HSBC Global Investment Funds GLOBAL EMERGING MARKETS LOCAL DEBT Monthly report 31 July 2025 | Share class XCOEUR

Top 10 holdings	Weight (%)
POLAND GOVT BOND 5.000 25/10/34	2.25
REP SOUTH AFRICA 9.000 31/01/40	1.95
BRAZIL NTN-F 10.000 01/01/29	1.62
INDONESIA GOV'T 7.000 15/02/33	1.54
MEXICAN BONOS 8.500 18/11/38	1.47
MEXICAN BONOS 7.750 23/11/34	1.25
INDIA GOVT BOND 7.180 24/07/37	1.23
POLAND GOVT BOND 2.750 25/10/29	1.17
MEXICAN BONOS 7.750 13/11/42	1.13
ROMANIA GOVT 5.800 26/07/27	1.07

# **Risk disclosures**

- The Fund may invest in Emerging Markets, these markets are less established, and often more volatile, than developed markets and involve higher risks, particularly market, liquidity and currency risks.
- Derivatives may be used by the Fund, and these can behave unexpectedly. The pricing and volatility of many derivatives may diverge from strictly reflecting the pricing or volatility of their underlying reference(s), instrument or asset.
- Investment Leverage occurs when the economic exposure is greater than the amount invested, such as when derivatives are used. A Fund that employs leverage may experience greater gains and/or losses due to the amplification effect from a movement in the price of the reference source.
- Where overseas investments are held the rate of currency exchange may cause the value of such investments to go down as well as up.
- Further information on the potential risks can be found in the Key Information Document (KID) and/or the Prospectus or Offering Memorandum.

Follow us on:



UK Investor/Adviser E-mail: wholesale.clientservices@hsbc.com Lines are open 9am to 5pm Monday to Friday (excluding public holidays). To help the ACD and the Administrator continually improve their services and in the interests of security, they may monitor and/or record your communications with them.

### Glossary



www.assetmanagement.hsbc.co.uk/en/ api/v1/download/document/ gb00b80qg615/gb/en/glossary

# Index disclaimer

Information has been obtained from sources believed to be reliable but J.P. Morgan does not warrant its completeness or accuracy. The Index is used with permission. The Index may not be copied, used, or distributed without J.P. Morgan's prior written approval. Copyright 2025, J.P. Morgan Chase & Co. All rights reserved.

# **Benchmark disclosure**

The Investment Advisor will use its discretion to invest in securities not included in the reference benchmark based on active investment management strategies and specific investment opportunities. It is foreseen that a significant percentage of the Fund's investments will be components of the reference benchmark. However, their weightings may deviate materially from those of the reference benchmark. The deviation of the Fund's performance and underlying investments' weightings relative to the benchmark are monitored, but not constrained, to a defined range.

### Source: HSBC Asset Management, data as at 31 July 2025

# Important information

The material contained herein is for marketing purposes and is for your information only. This document is not contractually binding nor are we required to provide this to you by any legislative provision. It does not constitute legal, tax or investment advice or a recommendation to any reader of this material to buy or sell investments. You must not, therefore, rely on the content of this document when making any investment decisions. This material is not intended for distribution to or use by any person or entity in any jurisdiction or country where such distribution or use would be contrary to law or regulation. This material is not and should not be construed as an offer to sell or the solicitation of an offer to purchase or subscribe to any investment.

Any views expressed were held at the time of preparation and are subject to change without notice. While any forecast, projection or target where provided is indicative only and not guaranteed in any way. HSBC Global Asset Management (UK) Limited accepts no liability for any failure to meet such forecast, projection or target.

This fund is a sub-fund of the HSBC Global Investment Funds, a Luxembourg domiciled Société d'investissement à Capital Variable (SICAV). UK based investors in HSBC Global Investment Funds are advised that they may not be afforded some of the protections conveyed by the provisions of the Financial Services and Markets Act 2000. HSBC Global Investment Funds is recognised in the United Kingdom by the Financial Conduct Authority under section 264 of the Act. The shares in HSBC Global Investment Funds have not been and will not be offered for sale or sold in the United States of America, its territories or possessions and all areas subject to its jurisdiction, or to United States Persons. All applications are made on the basis of the current HSBC Global Investment Funds (Key Investor Information Document (KIID), Supplementary Information Document (SID) and most recent annual and semi-annual reports, which can be obtained upon request free of charge from HSBC Global Asset Management (UK) Limited, 8 Canada Square, Canary Wharf, London, E14 5HO. UK, or the local distributors. Investors and potential investors should read and note the risk warnings in the prospectus and relevant KIID and additionally, in the case of retail clients, the information contained in the supporting SID. Further information about the Company including the Prospectus, the most recent annual and semi-annual reports of the Company and the latest share prices, may be obtained free of charge, in English, from the Registrar and Transfer Agent by emailing amgtransferagency@lu.hsbc.com , or by visiting www.global.assetmanagement.hsbc.com.

The most recent Prospectus is available in English and German. Key Investor Information Document (KID) are available in the local language where they are registered.

To help improve our service and in the interests of security we may record and/or monitor your communication with us. HSBC Global Asset Management (UK) Limited provides information to Institutions, Professional Advisers and their clients on the investment products and services of the HSBC Group.

Approved for issue in the UK by HSBC Global Asset Management (UK) Limited, who are authorised and regulated by the Financial Conduct Authority. www.assetmanagement.hsbc.co.uk

Copyright © HSBC Global Asset Management (UK) Limited 2025. All rights reserved.

Further Information can be found in the prospectus and in our Key Investor Information Documents published in our Fund Centre at www.assetmanagement.hsbc.co.uk

Term: The management company cannot terminate the Fund unilaterally. The Board of Directors may furthermore decide to liquidate the Fund in certain circumstances set out in the prospectus and articles of incorporation of the Fund.Further additional and complete information (including but not limited to) investor rights, costs and charges, please refer to the prospectus.