

HSBC Global Investment Funds

GLOBAL EQUITY CLIMATE TRANSITION

Marketing communication | Monthly report 31 July 2025 | Share class ZQ1

This product is based overseas and is not subject to UK sustainable investment labelling and disclosure requirements.

Minvestment objective

The Fund aims to provide long-term capital growth and income by investing in a portfolio of shares of companies, while promoting environmental, social and governance (ESG) characteristics within the meaning of Article 8 of SFDR.

Investment strategy

The Fund is actively managed. In normal market conditions, the Fund will invest at least 80% of its assets in shares (or securities similar to shares) of companies of any size that are based in developed markets. The Fund will invest a minimum of 80% of its net assets in companies that the Investment Adviser believes are on a clear and measurable transition pathway as informed by HSBC Asset Management's proprietary climate transition assessment that evaluates a company's transition towards Net Zero ("Climate Transition Strategy").The Fund uses a multi-factor investment process to identify and rank companies in its investment universe. The resulting portfolio will demonstrate a higher exposure to companies assessed as transitioning towards a low carbon economy, as well as a lower carbon intensity than the Reference Benchmark. Companies considered for inclusion within the Fund's portfolio will be subject to excluded activities in accordance with HSBC Asset Management's Responsible Investment Policies, which may change from time to time. The Fund may invest up to 10% in other funds. See the Prospectus for a full description of the investment objectives and derivative usage.

🖄 Main risks

- The value of investments and any income from them can go down as well as up and investors may not get back the amount originally invested
- Investing in assets denominated in a currency other than that of the investor's own currency exposes the value of the investment to exchange rate fluctuations
- The value of investible securities can change over time due to a wide variety of factors, including but not limited to: political and economic news, government policy, changes in demographics, cultures and populations, natural or human-caused disasters etc.

Share class details

Share class details	S
Key metrics	
NAV per share	USD 18.51
Performance 1 month	2.10%
Volatility 3 years	13.54%
Fund facts	
UCITS V compliant	Yes
UK reporting fund status (UKRS)	Yes
ISA eligible	Yes
Dividend treatment	Distributing
Distribution frequency	Quarterly
Dividend ex-date	26 June 2025
Dividend yield ¹	1.45%
Last paid dividend	0.101226
Dealing frequency	Daily
Valuation time	17:00 Luxembourg
Share class base currency	USD
Domicile	Luxembourg
Inception date	24 October 2018
Fund size	USD 253,451,515
	0% MSCI World Net
benchmark	
Managers	HSBC Index and natic Equity Portfolio
System	Management Team
Fees and expenses	
Minimum initial investment ²	USD 1,000,000
Ongoing charge figure ³	0.134%
Codes	
ISIN	LU1890107532
Bloomberg ticker	HSGLZQ1 LX
SEDOL	BFD1J07
¹ Dividend Yield: represents distributed income over the the fund's current Net Ass ² Please note that initial mi may vary across different ³ Ongoing Charges Figure is over a year. The figure incl management charge but r costs. Such figures may var	le last 12 months to set Value. nimum subscription distributors is based on expenses udes annual not the transaction

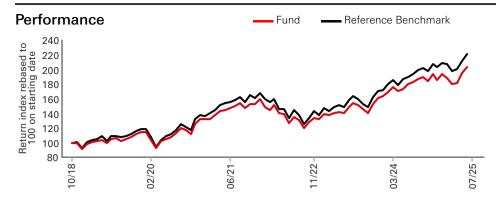
Past performance does not predict future returns. The figures are calculated in the share class base currency, dividend reinvested, net of fees.

This is a marketing communication. Please refer to the prospectus and to the KID before making any final investment decisions. For definition of terms, please refer to the Glossary QR code and Prospectus.

Prior to 16 May 2025 the name of the sub-fund was HSBC Global Investment Funds – Global Lower Carbon Equity and followed a different investment strategy.

Source: HSBC Asset Management, data as at 31 July 2025

HSBC Global Investment Funds GLOBAL EQUITY CLIMATE TRANSITION Monthly report 31 July 2025 | Share class ZQ1

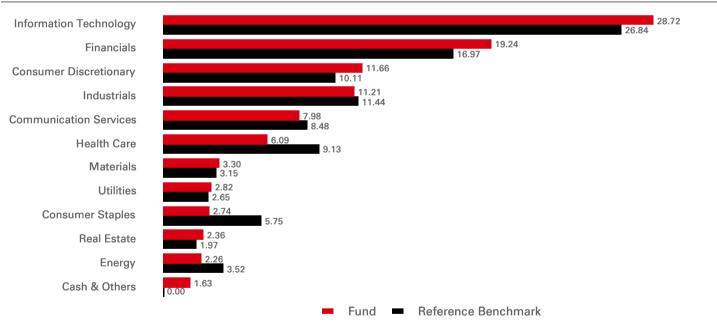


Performance (%)	ΥT	D 1 mon	th 3 month	ns 6 montl	hs 1 ye	ar 3 years	ann 5 yea	ırs ann 10 y	ears ann	inception ann
ZQ1	11.3	86 2.1	0 14.1	6 7.0)8 12.9	0 15	5.14	12.90		11.51
Reference Benchmark	10.5	56 1.2	29 11.9	91 7.1	10 15.7	72 1	5.83	13.78		12.97
Rolling performance (%)	31/07/24- 31/07/25	31/07/23- 31/07/24	31/07/22- 31/07/23	31/07/21- 31/07/22	31/07/20- 31/07/21	31/07/19- 31/07/20	31/07/18- 31/07/19		31/07/16- 31/07/17	31/07/15- 31/07/16
ZQ1	12.90	19.14	13.48	-9.66	32.98	6.63				
Reference Benchmark	15.72	18.34	13.48	-9.16	35.07	7.23				


c:...

Equity characteristics	Fund	Reference Benchmark	3-Year Risk Measures	ZQ1	Reference Benchmark
No. of holdings ex cash	258	1,310	Volatility	13.54%	14.30%
Average market cap (USD Mil)	865,662	872,824	Information ratio	-0.19	
			Beta	0.92	

Sector allocation (%)



Geographical allocation (%)



Top 10 holdings	Location	Sector	Weight (%)		
Microsoft Corp	United States	Information Technology	nology 5.78		
NVIDIA Corp	United States	Information Technology	5.16		
Apple Inc	United States	Information Technology	4.85		
Amazon.com Inc	United States	Consumer Discretionary	2.92		
Alphabet Inc	United States	Communication Services	2.80		
Meta Platforms Inc	United States	Communication Services	2.19		
Home Depot Inc/The	United States	Consumer Discretionary	1.29		
Exxon Mobil Corp	United States	Energy	1.28		
Netflix Inc	United States	Communication Services	1.24		
Walmart Inc	United States	Consumer Staples	1.21		

Sustainability indicators	Fund	Reference benchmark
Carbon emissions intensity	77.71	96.24
UNGC breaches	0.00%	0.01%
Transition alignment	88.71%	77.09%
Implied temperature rise	2.18°	2.73°
Green solutions	45.98%	38.89%
Minimum ESG standards	98.34%	

 $\label{eq:carbon emissions intensity} \ensuremath{\mathsf{Carbon emissions intensity}}_{\text{Carbon emission of a company (tonnes CO^2e/USD million revenue)}}_{\text{Source: S&P Global Trucost}}$

Source: S&P Global Trucost **UNGC breaches** - All investments are assessed against the ten principles of the UNGC and the OECD. Companies that are flagged as having violated one of the ten principles of the UNGC or OECD guidelines are systematically excluded, unless they have gone through an ESG due diligence assessment, undertaken by HSBC, and are determined not to be in breach of the principles or guidelines. **Transition alignment** - Companies that are positively categorised within the HSBC Asset Management proprietary climate transition assessment

the HSBC Asset Management proprietary climate transition assessment as either, Aligned, Aligning, or Committed to Aligning. Implied temperature rise - MSCI's forward looking temperature

alignment metric that estimates the global temperature increase if the entire economy behaved like the companies invested in (Scope 1, 2 and 3 carbon emissions)

Green solutions - Higher proportion of green solutions relative to the Reference Benchmark (calculated as a percentage weighted average of the green solutions of the sub-fund's investments, relative to the Minimum ESG standards - The percentage for which the companies that the sub-fund invests in meet minimum ESG and E, and S and G

score levels

Risk disclosures

- Derivatives may be used by the Fund, and these can behave unexpectedly. The pricing and volatility of many derivatives may diverge from strictly reflecting the pricing or volatility of their underlying reference(s), instrument or asset.
- Investment Leverage occurs when the economic exposure is greater than the amount invested, such as when derivatives are used. A Fund that employs leverage may experience greater gains and/or losses due to the amplification effect from a movement in the price of the reference source.
- Where overseas investments are held the rate of currency exchange may cause the value of such investments to go down as well as up.
- Further information on the potential risks can be found in the Key Information Document (KID) and/or the Prospectus or Offering Memorandum.

Follow us on:



UK Investor/Adviser E-mail: wholesale.clientservices@hsbc.com Lines are open 9am to 5pm Monday to Friday (excluding public holidays). To help the ACD and the Administrator continually improve their services and in the interests of security, they may monitor and/or record your communications with them.

Glossary



www.assetmanagement.hsbc.co.uk/en/ api/v1/download/document/ gb00b80qg615/gb/en/glossary

Index disclaimer

Source: MSCI. The MSCI information may only be used for your internal use, may not be reproduced or redisseminated in any form and may not be used as a basis for or a component of any financial instruments or products or indices. None of the MSCI information is intended to constitute investment advice or a recommendation to make (or refrain from making) any kind of investment decision and may not be relied on as such. Historical data and analysis should not be taken as an indication or guarantee of any future performance analysis, forecast or prediction. The MSCI information is provided on an "as is" basis and the user of this information assumes the entire risk of any use made of this information. MSCI, each of its affiliates and each other person involved in or related to compiling, computing or creating any MSCI information (collectively, the "MSCI Parties") expressly disclaims all warranties (including, without limitation, any warranties of originality, accuracy, completeness, timeliness, non-infringement, merchantability and fitness for a particular purpose) with respect to this information. Without limiting any of the foregoing, in no event shall any MSCI Party have any liability for any direct, indirect, special, incidental, punitive, consequential (including, without limitation, lost profits) or any other damages. (www.msci.com)

Benchmark disclosure

The Investment Advisor will use its discretion to invest in securities not included in the reference benchmark based on active investment management strategies and specific investment opportunities. It is foreseen that a significant percentage of the Fund's investments will be components of the reference benchmark. However, their weightings may deviate materially from those of the reference benchmark. The deviation of the Fund's performance relative to the benchmark is monitored, but not constrained, to a defined range.

Source: HSBC Asset Management, data as at 31 July 2025

Important information

The material contained herein is for marketing purposes and is for your information only. This document is not contractually binding nor are we required to provide this to you by any legislative provision. It does not constitute legal, tax or investment advice or a recommendation to any reader of this material to buy or sell investments. You must not, therefore, rely on the content of this document when making any investment decisions. This material is not intended for distribution to or use by any person or entity in any jurisdiction or country where such distribution or use would be contrary to law or regulation. This material is not and should not be construed as an offer to sell or the solicitation of an offer to purchase or subscribe to any investment.

Any views expressed were held at the time of preparation and are subject to change without notice. While any forecast, projection or target where provided is indicative only and not guaranteed in any way. HSBC Global Asset Management (UK) Limited accepts no liability for any failure to meet such forecast, projection or target.

This fund is a sub-fund of the HSBC Global Investment Funds, a Luxembourg domiciled Société d'investissement à Capital Variable (SICAV). UK based investors in HSBC Global Investment Funds are advised that they may not be afforded some of the protections conveyed by the provisions of the Financial Services and Markets Act 2000. HSBC Global Investment Funds is recognised in the United Kingdom by the Financial Conduct Authority under section 264 of the Act. The shares in HSBC Global Investment Funds have not been and will not be offered for sale or sold in the United States of America, its territories or possessions and all areas subject to its jurisdiction, or to United States Persons. All applications are made on the basis of the current HSBC Global Investment Funds (Key Investor Information Document (KIID), Supplementary Information Document (SID) and most recent annual and semi-annual reports, which can be obtained upon request free of charge from HSBC Global Asset Management (UK) Limited, 8 Canada Square, Canary Wharf, London, E14 5HO. UK, or the local distributors. Investors and potential investors should read and note the risk warnings in the prospectus and relevant KIID and additionally, in the case of retail clients, the information contained in the supporting SID. Further information about the Company including the Prospectus, the most recent annual and semi-annual reports of the Company and the latest share prices, may be obtained free of charge, in English, from the Registrar and Transfer Agent by emailing amgtransferagency@lu.hsbc.com , or by

visiting www.global.assetmanagement.hsbc.com. The most recent Prospectus is available in English and German. Key Investor Information Document (KID) are available in the local language where they are registered.

To help improve our service and in the interests of security we may record and/or monitor your communication with us. HSBC Global Asset Management (UK) Limited provides information to Institutions, Professional Advisers and their clients on the investment products and services of the HSBC Group.

Approved for issue in the UK by HSBC Global Asset Management (UK) Limited, who are authorised and regulated by the Financial Conduct Authority. www.assetmanagement.hsbc.co.uk

Copyright © HSBC Global Asset Management (UK) Limited 2025. All rights reserved.

Further Information can be found in the prospectus and in our Key Investor Information Documents published in our Fund Centre at www.assetmanagement.hsbc.co.uk

Term: The management company cannot terminate the Fund unilaterally. The Board of Directors may furthermore decide to liquidate the Fund in certain circumstances set out in the prospectus and articles of incorporation of the Fund.Further additional and complete information (including but not limited to) investor rights, costs and charges, please refer to the prospectus.

Detailed information for article 8 and 9 sustainable investment products, as categorised under the Sustainable Finance Disclosure Regulation (SFDR), including; description of the environmental or social characteristics or the sustainable investment objective; methodologies used to assess, measure and monitor the environmental or social characteristics and the impact of the selected sustainable investments and; objectives and benchmark information,can be found at: https://www.assetmanagement.hsbc.co.uk/en/intermediary/investment-expertise/sustainable-investments/sustainable-in